



Home learning Booklet


















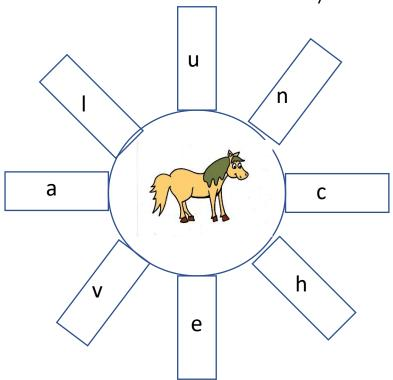
Order of activities

- 1. Animals sparklers
- 2. Colours in French rainbow
- 3. Animal counting
- 4. Busy bee counting
- 5. Symmetrical butterflies
- 6. Minibeasts number & colour hunt
- 7. Rainbow Writing
- 8. Sort out the word snakes

1. Animal Sunshine Sparklers



1.Take a look at the sunshine sparkler.
Look at the picture in the middle.
Move clockwise around the sun's rays and find the noun for this animal in French.



3. Design your own sunshine sparkler with another animal noun. Check your spelling. Remember to make enough rays on the sun so that there is one for each letter.

You could hang this in your window or make more than one and create a mobile.

2. Write out the French noun using the letters you have found in the sun's rays.





Animal nouns you could use for Sparklers

Un serpent – a snake

Un mouton – a sheep

Un chien – a dog

Un chat – a cat

Un poisson – a fish

Un cheval – a horse

Un oiseau – bird

Un lapin – a rabbit

Une souris – a mouse

Une vache – a cow



2. Colouring in French rainbows




- 1. Read the colours in one of the colour sentences in the "Colours Box".
- 2. Find the correctly numbered alien.
- 3. Draw in the alien's thought bubble a rainbow using just the colours in the colour sentence.

4. Colour in the faces in blue, white and yellow (the colours of the French flag).

Colours Box

- 1. Bleu et jaune et rouge.
- 2. Blanc et noir et vert.
- 3. Jaune et rouge et blanc.







Answers- Colouring in French rainbows

- 1. bleu jaune rouge = blue yellow red
- 2. blanc noir vert = white black green
- 3. jaune rouge blanc = yellow red white



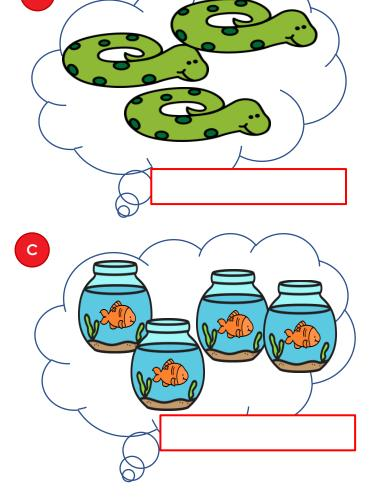
3. Animal Counting

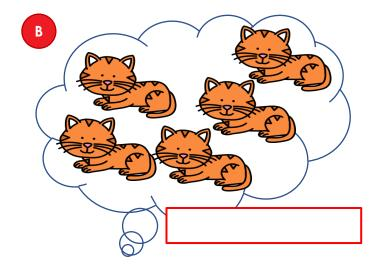



- 1. Read the phrases and look at the animals in the thought bubbles. The wrong number of animals is written in each phrase.
- 2. Count the animals and write the correct number underneath the correct thought bubble.

Animal Phrases

- 1. Trois chats.
- 2. Deux poissons.
- 3. Quatre oiseaux.
- 4. Cinq serpents.







Answers- Animal Couting



A = trois

B = cinq

C = quatre

D = deux

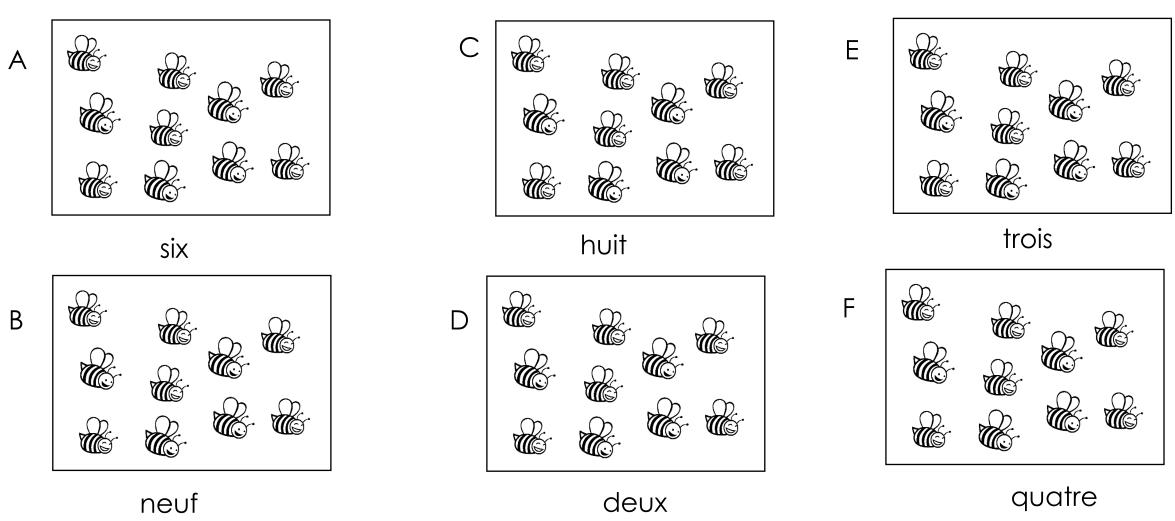


4. Busy Bees Counting





Read the number of bees below each box and colour that number of bees in each box.





Answers- Busy bees

- A. six bees
- B. nine bees
- C. eight bees
- D. two bees
- E. three bees
- F. four bees




5. Symmetrical colour butterflies

Butterflies have identical patterns on both wings.

When you look at a butterfly one side of the butterflies wings matches the other side.

- 1.Look at our butterfly. Read the colours in the box.
- 2. Say each colour in French that is on the butterfly.
- 3.Draw the outline of the butterfly on a piece of paper. Do not colour it in.
- 4.Look at the colours on the wings. Write a list of the colours in French.
- 5.Draw the shapes of each colour on your butterfly. Inside each colour shape write the letters of the colour in French.





bleu, blanc, noir, jaune ,marron, orange vert, gris, rose, violet, rouge





Answers- Symmetrical butterflies

The colours in French to help you.

Bleu – blue

Blanc - white,

Noir- black,

Jaune- yellow

Marron- brown

Orange- orange

Vert – green

Gris- grey

Rose – pink

Violet- purple

Rouge- red

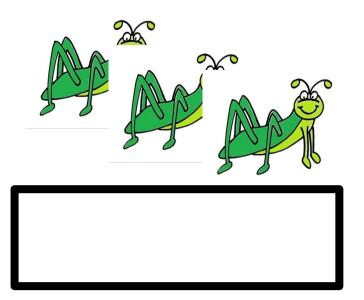


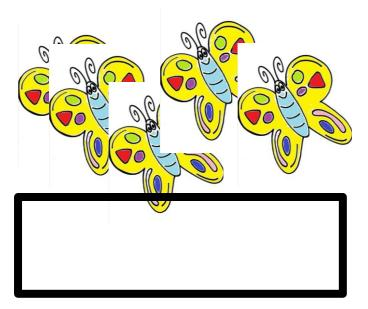
6. Minibeasts numbers and colours hunt

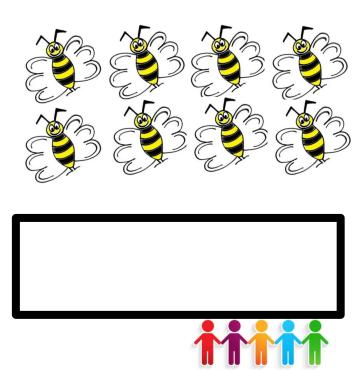
- Read the numbers and the colours in your minibeast explorer box.
- 2. Sort the words into a list of the numbers and list of the colours.
- 3. Count up each type of minibeast you can see on the page.
- Write the correct number in the box below each minibeast.
- 5. Write the colours in French that you can see on each minibeast.

Minibeast Explorer Box

un vert blanc deux cinq huit jaune rouge noir trois dix violet







Answers- Minibeasts





trois vert blanc



cinq jaune rouge vert blanc bleu violet



huit jaune blanc noir




7. Rainbow Writing

- Read the colours in the "Rainbow box".
- 2. With an imaginary pencil write each French colour in the sky above you.
- 3. Cut out the "rainbow". Write the correct colour in French over and over again in an arch to complete the rainbow shape.

Rainbow Box

- 1. Rouge
- 2. Jaune
- 3. Bleu
- 4. Violet
- 5. Orange
- 6. Vert









Answers- Rainbow writing

Rouge- red

Jaune- yellow

Bleu- blue

Violet- purple

Orange- orange

Vert- green




8. Sort out the word snakes!



The snakes have swallowed lots of words. Read, separate and un-muddle the words.



bonjouràbientôt



Commentçava?



Çavabienmerci.

Use the words and sentences you have un-muddled to write a conversation between these two snakes.

	B	
	?	





Answers- Wordsnakes

1. bonjour à bientôt (hello/see you soon)

2. Comment ça va? (How are you?)

3. Ça va bien merci (Very well thank you.)

